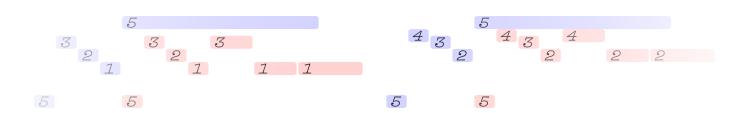
# Integerbook

Christmas edition

bу

Jesse van Oostrum



# Contents

Contents	2
Introduction	3
A Holly Jolly Christmas	5
Baby it's Cold Outside	7
Frosty The Snowman	9
Have Yourself a Merry Little Christmas	11
I'll Be Home For Christmas	13
It's Beginning to Look a Lot Like Christmas	15
Jingle Bells	17
Joy to the World	19
Let It Snow	20
O Christmas Tree	22
Rudolph the Red-nosed Reindeer	23
Santa Baby	24
Santa Claus is Coming to Town	26
Silent Night	28
The Christmas Song	29
We Wish You a Merry Christmas	31
White Christmas	32
Winter Wonderland	34

### Introduction

The latest version of this book can be downloaded from: https://integerbook.com

#### the philosophy

"Understand the music you hear, play the music you imagine."

The above slogan<sup>1</sup> summarises succinctly the goal of my musical journey. In order to accomplish this goal, we need an easy way to translate the feeling that music generates when we hear or imagine it, to theoretical symbols we can use to understand and play the music.

The problem with conventional symbols like F# or C is that they don't correspond to one particular feeling, since an F# will generate a very different feeling in a melody in D major (happy / uplifting) compared to a melody in G major (tension). However, an F# in G major does generate a very similar feeling to a B in C major. This is because they are both the 7th of their respective scales. This holds true for any relative position in the scale: e.g. E in G major and G# in G major (both the 5th) or G in G major (both the b3th).

Therefore, if we think about and write down melodies in terms of their relative position in the scale, it gets very easy to translate the feeling the music generates to their corresponding theoretical symbol (a number). And together with the key of the song, this also gives us all the information we need to find the right note on our instrument.

#### the method

The songs in this book are represented using numbers. Each number refers to a location within the major scale. For example, if the song is in D major, the 3 would refer to the F#. The numbers in the melody refer to single tones. The numbers of the chords refer to the chord corresponding to the tone. Again, in D major, the 6- chord would be B-D-F#.

#### the name

A Real Book is a compilation of lead sheets for jazz standards. The name is derived from "fake books", so called because they contained only rough outlines of music pieces rather than fully notated scores.<sup>2</sup> In mathematics the real numbers are a collection containing all numbers with a possibly infinite decimal expansion. A subset of these are the integer numbers, which can be written without the use of decimals. Since these are the only numbers we use to represent the music in this book, it is called Integerbook.

#### the code

The code to produce these visualisations can be viewed on: https://github.com/jessevoostrum/music-visualisation. If you would like to contribute to the code or have questions, you can send me an email: jessevoostrum@gmail.com.

<sup>&</sup>lt;sup>1</sup>This is the slogan from the musical education platform "Improvise for Real". I can highly recommend checking out their resources at https://improviseforreal.com/

<sup>&</sup>lt;sup>2</sup>source: https://en.wikipedia.org/wiki/Real\_Book

### acknowledgements

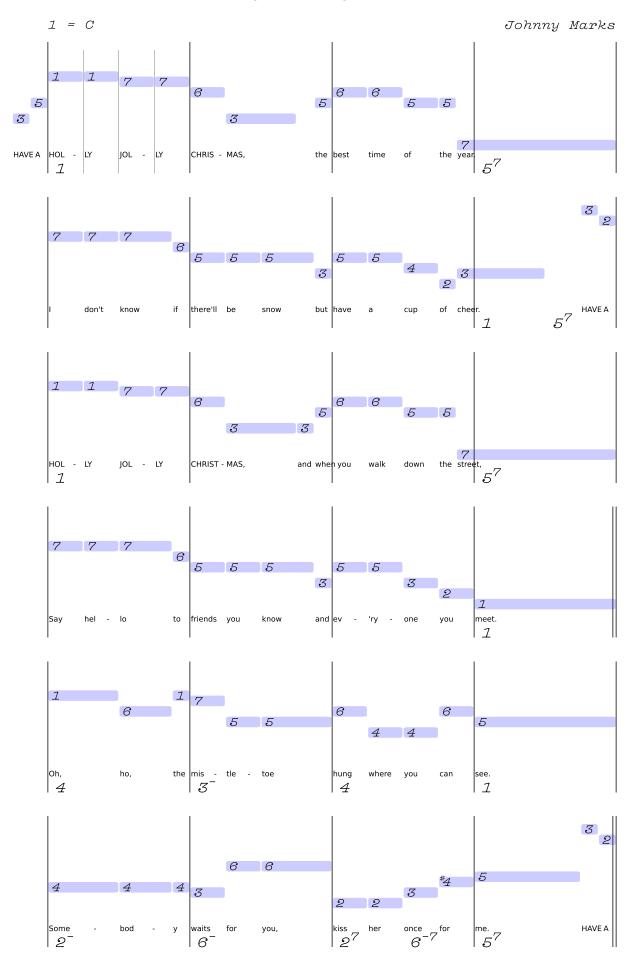
I would like to thank Dick Schmitt, Olivier Flatrès, and the contributors to the Jazz Standards Lead Sheets group on musescore for providing high quality sheet music. Furthermore, I would like to thank Michael Scott Cuthbert and collaborators for providing the excellent Python library music21.

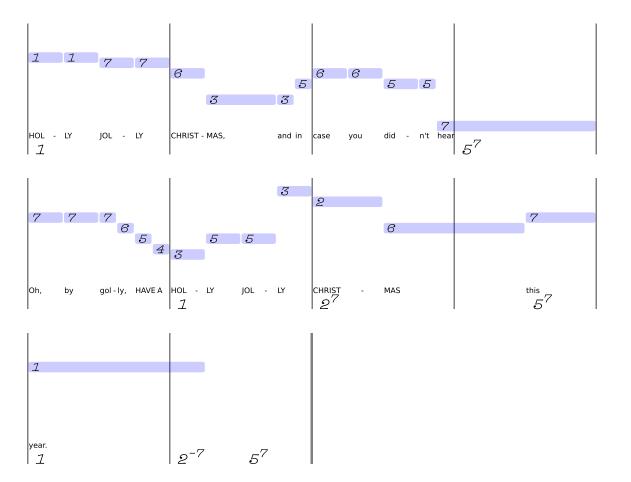
### donate

If you feel that you are benefiting from these visualisations and would like to show your appreciation through a financial donation, you can send it using this link.<sup>3</sup>


 $<sup>^3</sup> https://www.paypal.com/cgi-bin/webscr?cmd=\_donations\&business=jessevoostrum@gmail.com\&no\_shipping=1\&no\_note=1\&tax=0\&currency\_code=EUR\&lc=US\&bn=PP\_DonationsBF$ 

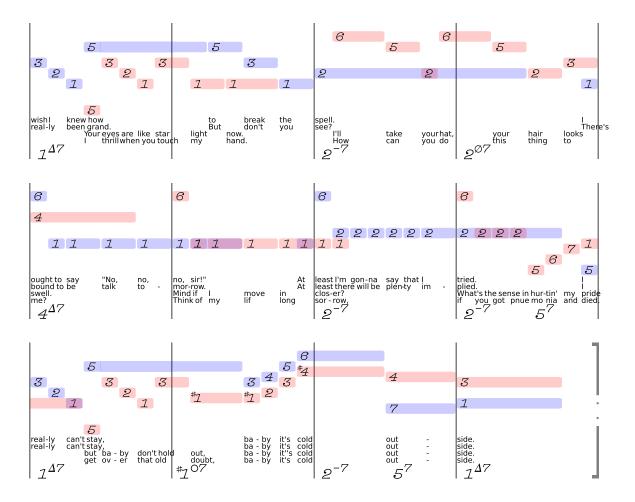
# A Holly Jolly Christmas



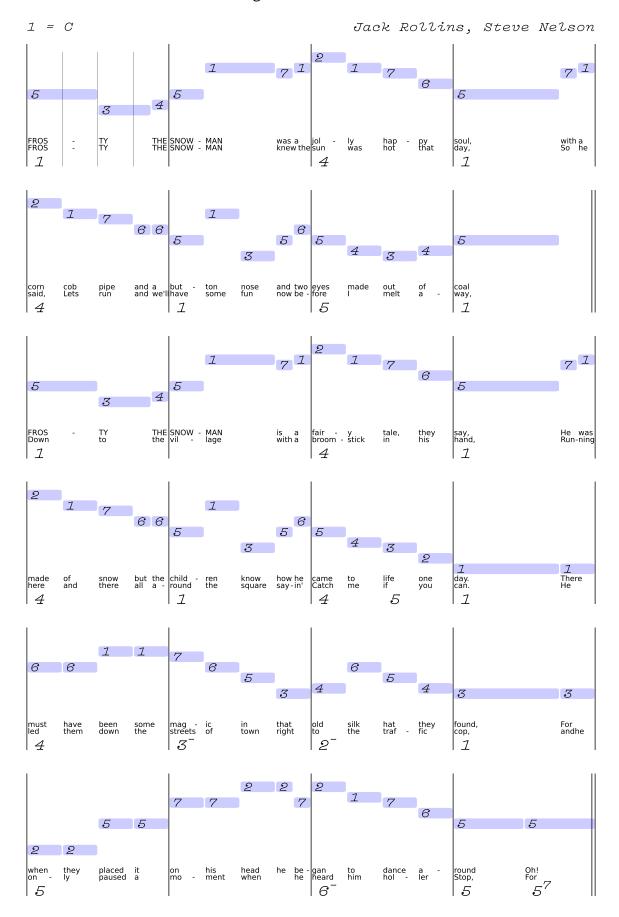


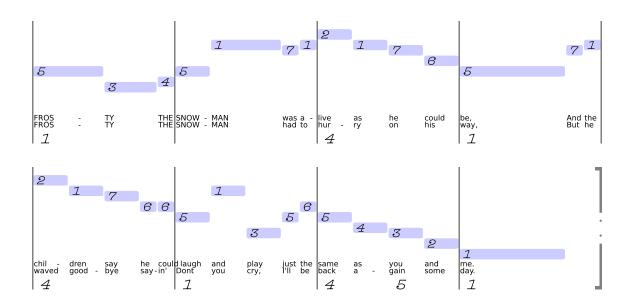
# Baby It's Cold Outside



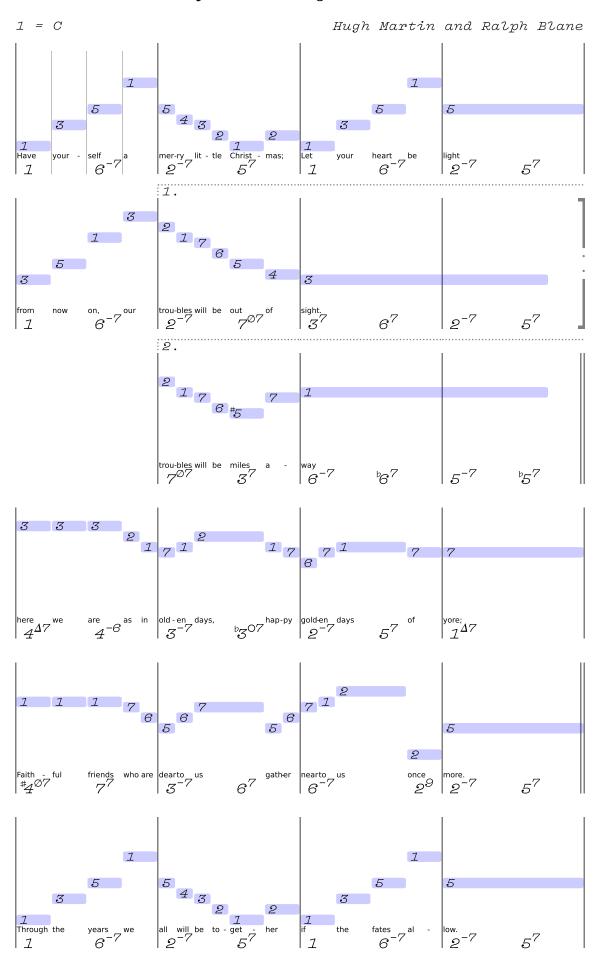


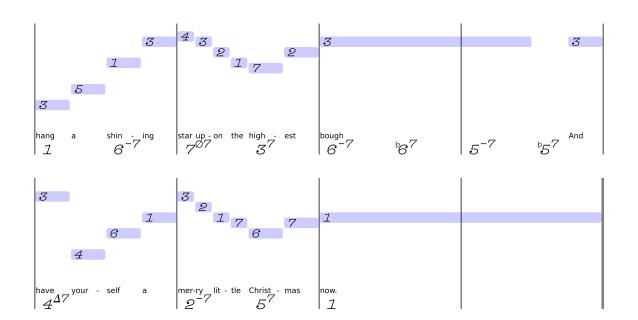
### Frosty The Snowman



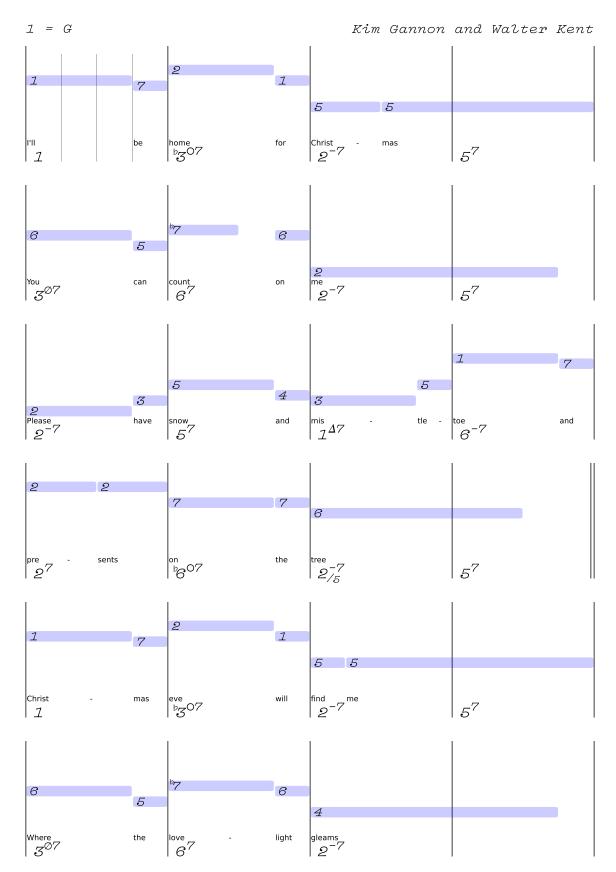


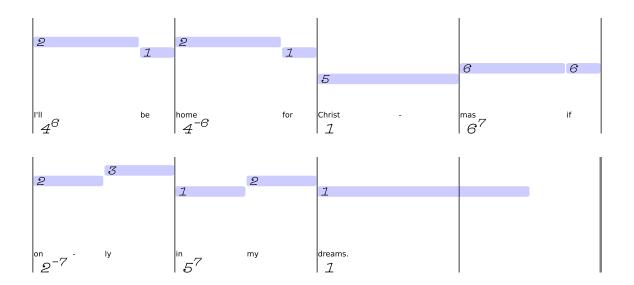
# Have Yourself a Merry Little Christmas



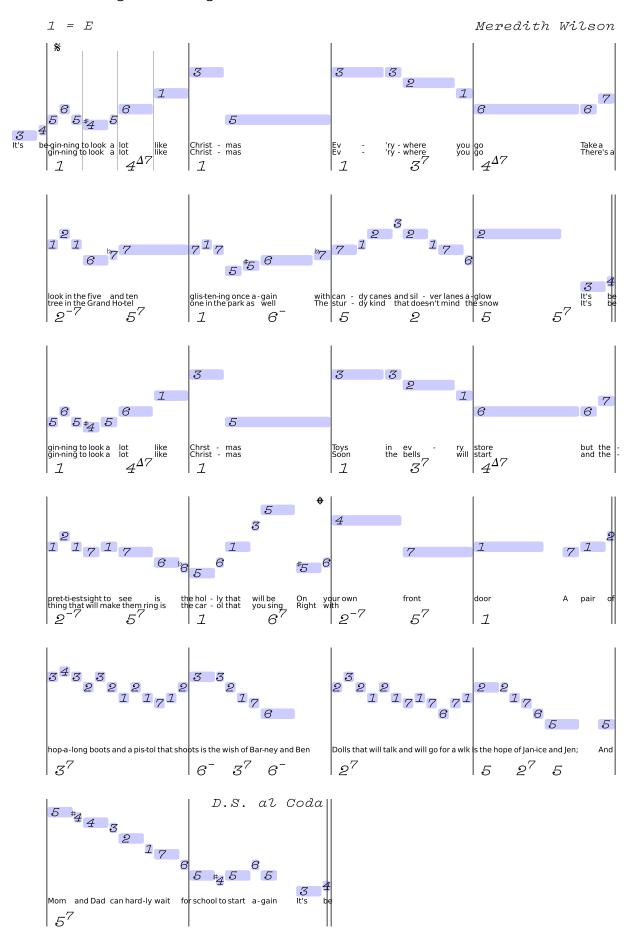


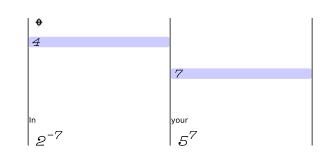
# I'll Be Home For Christmas

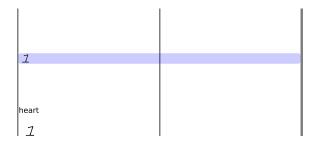




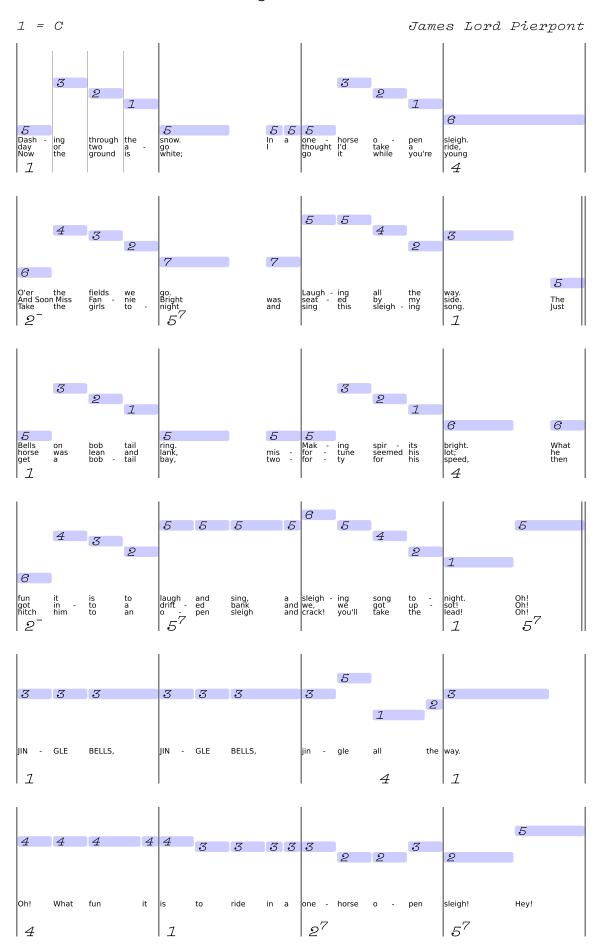
It's Beginning to Look a Lot Like Christmas





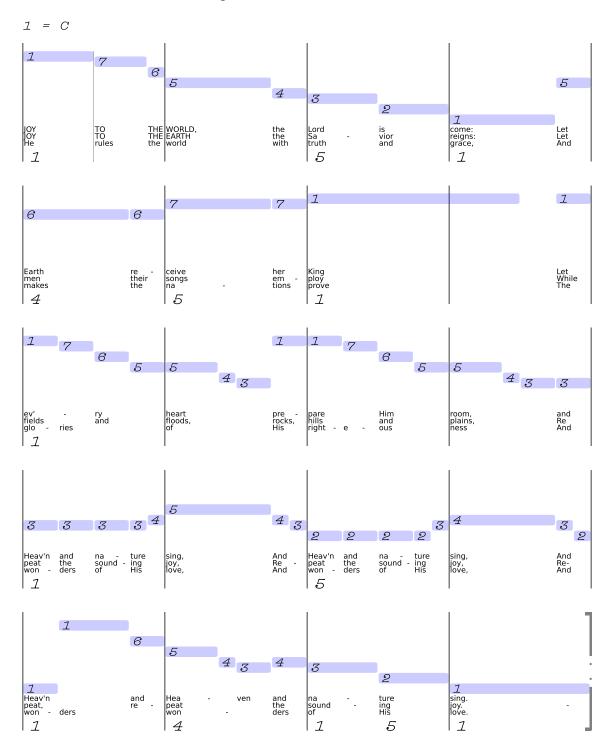


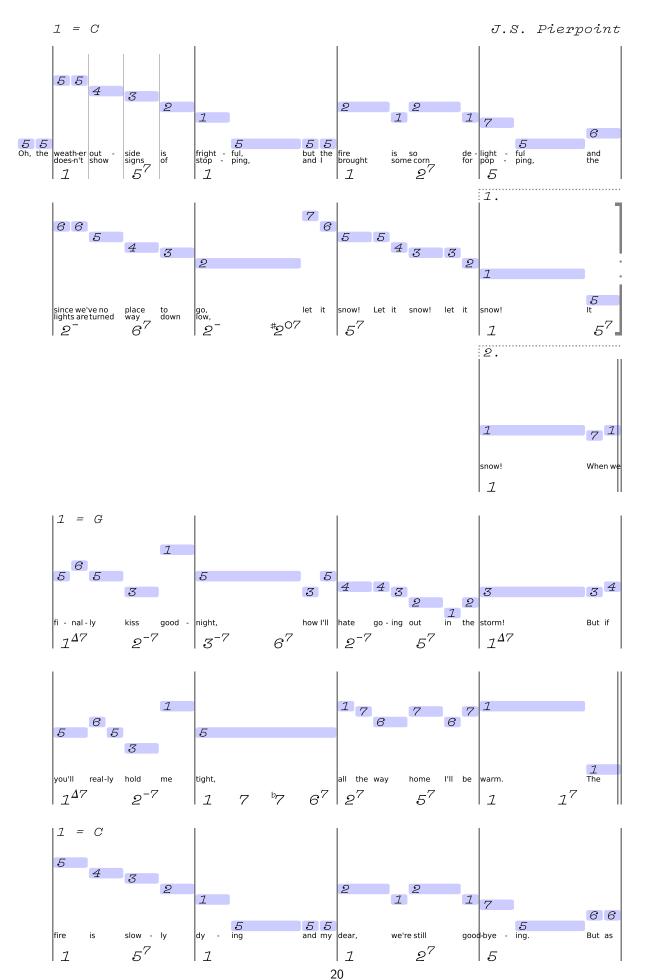
# Jingle Bells

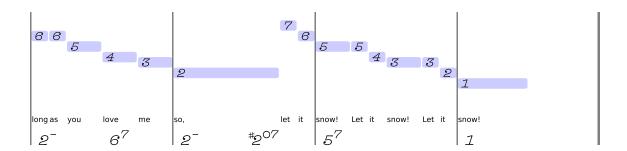


										5			
3	3	3		3	3	3			3				3
											1	2	
ing -	le	bells,		jing	- le	bells,		į	jin -	gle	all	the	way.
1											4		1
1				'				- 1			<del></del>		1 1
				1				ı					1
									5	5			
4	4	4	4	4 4	3	3	3	3			4		
												2	1
				.	to	ride	in	a	one -	horse	0 -	pen	sleigh!
)h	what	fun	it	lis									
Dh,	what	fun	it	is	ιο	ride			5 <sup>7</sup>			•	


# Joy to the World



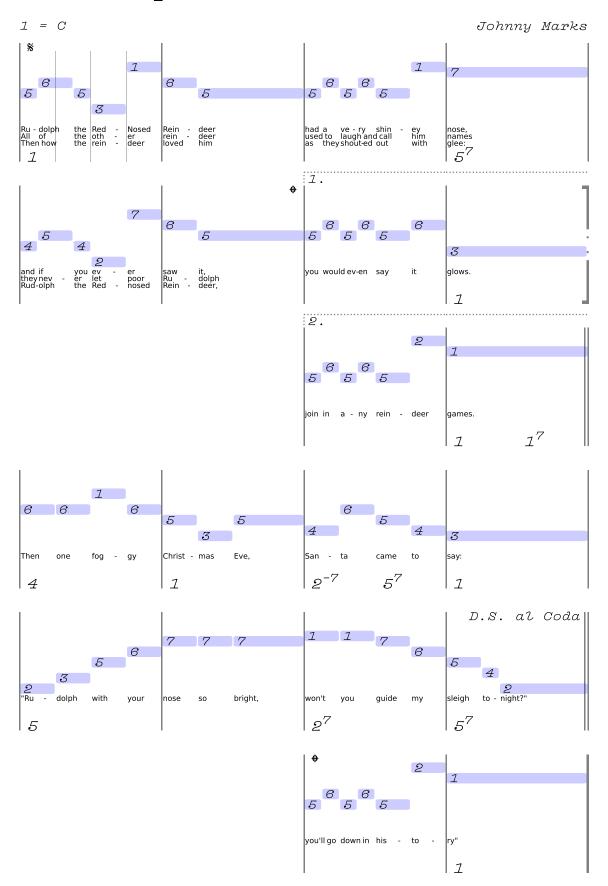


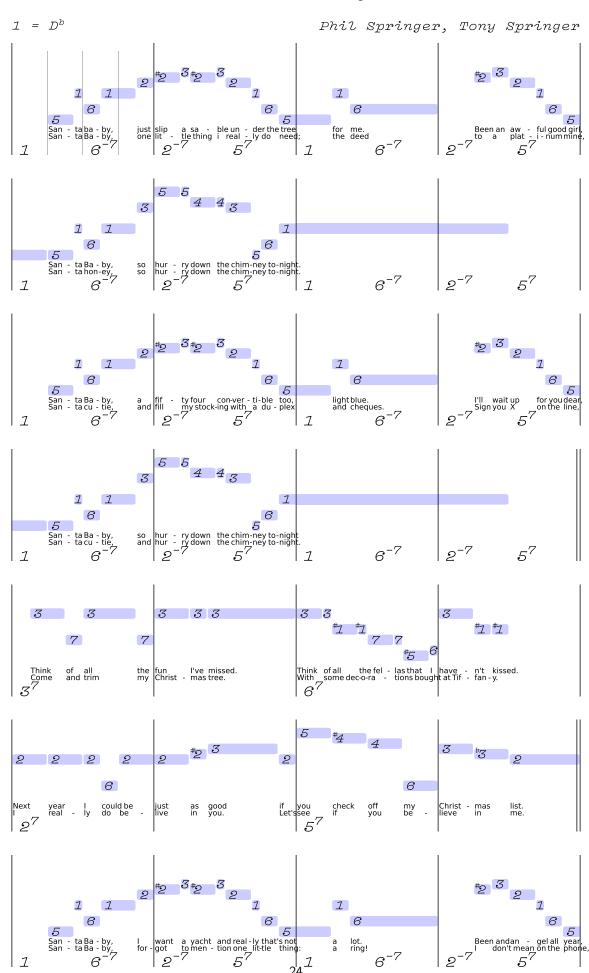


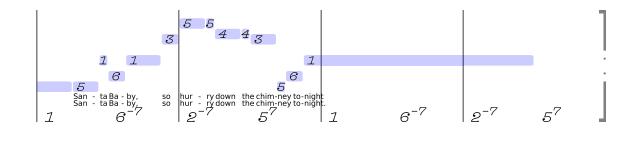
### O Christmas Tree



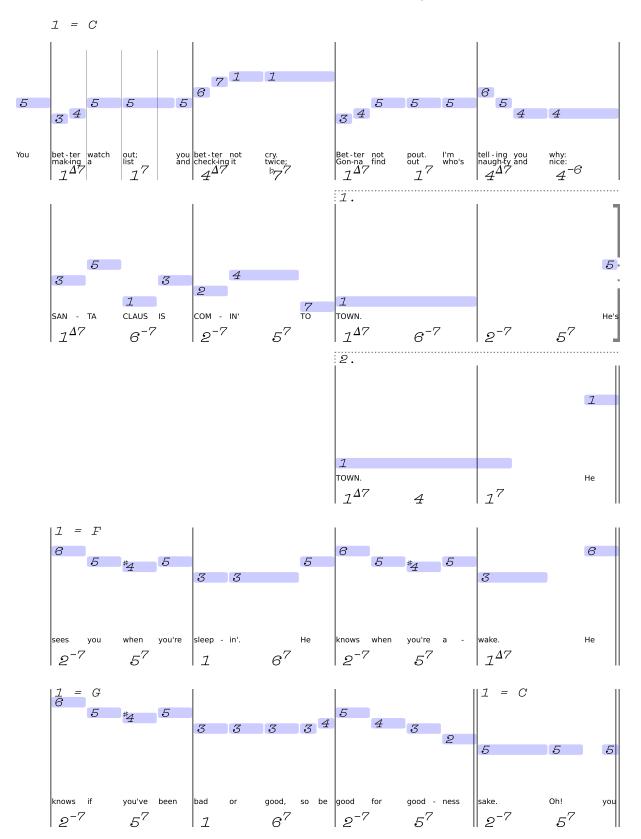
# Rudolph the Red-nosed Reindeer

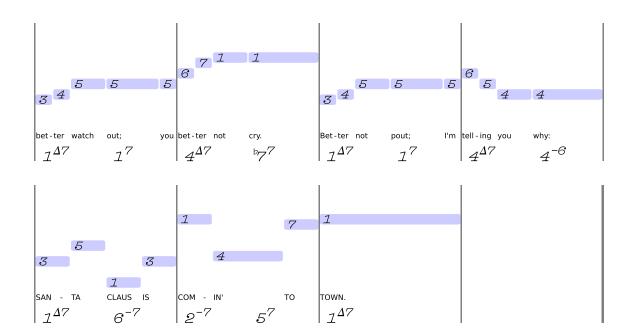




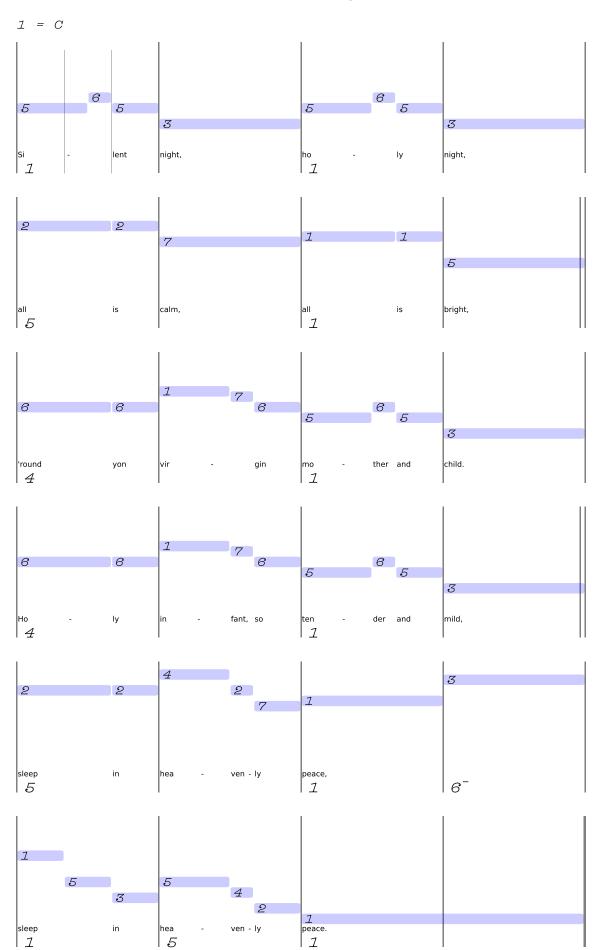


# Santa Claus is Coming to Town

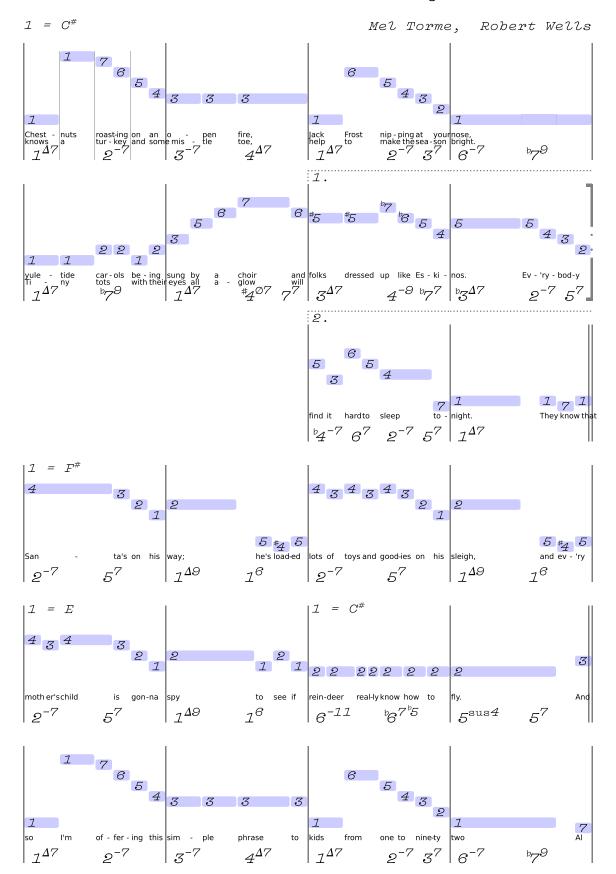


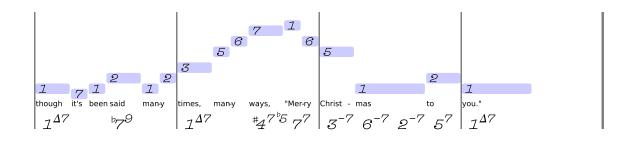


# Silent Night

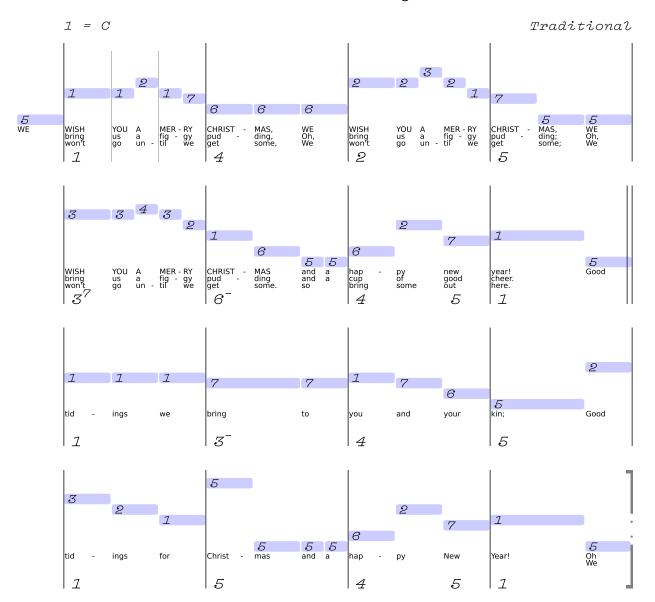


### The Christmas Song




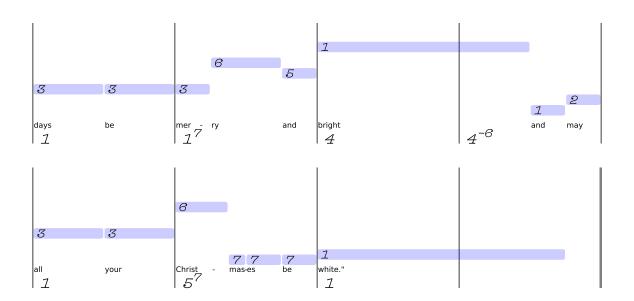


# We Wish You a Merry Christmas



# White Christmas





### Winter Wonderland

